

SMARCA4 antibody

Product Information

Catalog No.: FNab08005

Size: 100μg Form: liquid

Purification: Immunogen affinity purified

Purity: ≥95% as determined by SDS-PAGE

Host: Rabbit

Clonality: polyclonal

Clone ID: None IsoType: IgG

Storage: PBS with 0.02% sodium azide and 50% glycerol pH 7.3, -20°C for 12

months(Avoid repeated freeze / thaw cycles.)

Immunogen information

Immunogen: SWI/SNF related, matrix associated, actin dependent regulator of

chromatin, subfamily a, member 4

Synonyms: Transcription activator BRG1|ATP-dependent helicase

SMARCA4|BRG1-associated factor 190A (BAF190A)|Mitotic growth and transcription activator|Protein BRG-1|Protein brahma homolog 1|SNF2-beta|SWI/SNF-related matrix-associated actin-dependent

regulator of chromatin subfamily A member 4|SMARCA4|BAF190A|BRG1|SNF2B|SNF2L4

Observed MW: 185 kDa Uniprot ID: P51532

Application

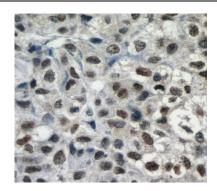
Reactivity: Human, Mouse, Rat

Tested Application: ELISA, WB, IHC, IF, IP

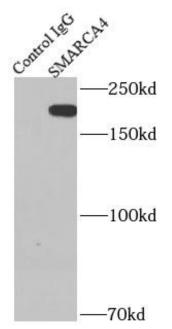
Recommended dilution: WB: 1:500-1:2000; IP:1:500-1:2000; IHC: 1:50-1:200; IF: 1:10-1:100

Image:






Immunohistochemistry of paraffin-embedded human lung cancer using FNab08005(SMARCA4 antibody) at dilution of 1:100



IP Result of anti-SMARCA4 (IP: FNab08005, 5ug; Detection: FNab08005 1:1000) with HeLa cells lysate 2500ug



HeLa cells were subjected to SDS PAGE followed by western blot with FNab08005(SMARCA4 antibody) at dilution of 1:800