

anti- NR2B antibody

Product Information

Catalog No.:	FNab05838
Size:	100µg
Form:	liquid
Purification:	Immunogen affinity purified
Purity:	\geq 95% as determined by SDS-PAGE
Host:	Rabbit
Clonality:	polyclonal
IsoType:	IgG
Storage:	PBS with 0.02% sodium azide and 50% glycerol pH 7.3, -20°C for 12 months (Avoid repeated freeze / thaw cycles.)

Immunogen information

Immunogen:	glutamate receptor, ionotropic, N-methyl D-aspartate 2B
Synonyms:	GluN2B, GRIN2B, hNR3, NMDAR2B, NR2B, NR3
Observed MW:	166 kDa
Uniprot ID :	Q13224

Application

Reactivity:	Human, Mouse, Rat	
Tested Application:	ELISA, WB, IHC, IF	
Recommended dilution: WB: 1:200-1:2000; IHC: 1:10-1:200; IF: 1:10-1:200		
Image:		

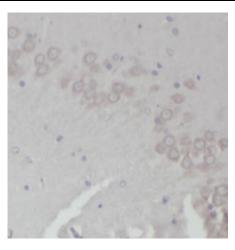
1

Wuhan Fine Biotech Co., Ltd.

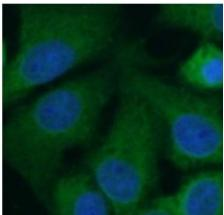
B9 Bld, High-Tech Medical Devices Park, No. 818 Gaoxin Ave.East Lake High-Tech Development Zone.Wuhan, Hubei, China(430206)

www.fn-test.com






Immunohistochemistry of paraffin-embedded mouse brain tissue using FNab05838(NR2B antibody) at dilution of 1:100



Immunofluorescent analysis of SH-SY5Y cells using FNab05838(NR2B Antibody) at dilution of 1:50 and Alexa Fluor 488-congugated AffiniPure Goat Anti-Rabbit IgG(H+L)



mouse brain tissue were subjected to SDS PAGE followed by western blot with FNab05838(NR2B antibody) at dilution of 1:1000

2

Wuhan Fine Biotech Co., Ltd.

B9 Bld, High-Tech Medical Devices Park, No. 818 Gaoxin Ave.East Lake High-Tech Development Zone.Wuhan, Hubei, China(430206)

Tel :(0086)027-87384275

www.fn-test.com