

NNT antibody

Product Information

Catalog No.: FNab05775

Size: 100μg Form: liquid

Purification: Immunogen affinity purified

Purity: ≥95% as determined by SDS-PAGE

Host: Rabbit

Clonality: polyclonal

Clone ID: None IsoType: IgG

Storage: PBS with 0.02% sodium azide and 50% glycerol pH 7.3, -20°C for 12

months(Avoid repeated freeze / thaw cycles.)

Background

The transhydrogenation between NADH and NADP is coupled to respiration and ATP hydrolysis and functions as a proton pump across the membrane. May play a role in reactive oxygen species(ROS) detoxification in the adrenal gland.

Immunogen information

Immunogen: nicotinamide nucleotide transhydrogenase

Synonyms: NAD(P) transhydrogenase, mitochondrial|Nicotinamide nucleotide

transhydrogenase|Pyridine nucleotide transhydrogenase|NNT

Observed MW: 114 kDa Uniprot ID: Q13423

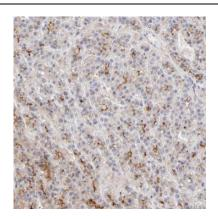
Application

Reactivity: Human, Mouse, Rat Tested Application: ELISA, WB, IHC, IP

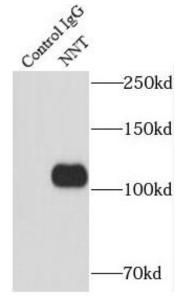
Recommended dilution: WB: 1:500-1:2000; IP: 1:200-1:1000; IHC: 1:20-1:200

Image:






Immunohistochemistry of paraffin-embedded human liver cancer using FNab05775(NNT antibody) at dilution of 1:50



IP Result of anti-NNT (IP:FNab05775, 4ug; Detection:FNab05775 1:300) with HepG2 cells lysate 2800ug.



human adrenal gland tissue were subjected to SDS PAGE followed by western blot with FNab05775(NNT antibody) at dilution of 1:300