

anti- HDAC1 antibody

Product Information

Catalog No.: FNab03792

Size: 100μg Form: liquid

Purification: Immunogen affinity purified

Purity: ≥95% as determined by SDS-PAGE

Host: Rabbit

Clonality: polyclonal

Clone ID: None IsoType: IgG

Storage: PBS with 0.02% sodium azide and 50% glycerol pH 7.3, -20°C for 12

months (Avoid repeated freeze / thaw cycles.)

Background

Histone acetylation and deacetylation, catalyzed by multisubunit complexes, play a key role in the regulation of eukaryotic gene expression. The protein encoded by this gene belongs to the histone deacetylase/acuc/apha family and is a component of the histone deacetylase complex. It also interacts with retinoblastoma tumor-suppressor protein and this complex is a key element in the control of cell proliferation and differentiation. Together with metastasis-associated protein-2, it deacetylates p53 and modulates its effect on cell growth and apoptosis.

Immunogen information

Immunogen: histone deacetylase 1

Synonyms: DKFZp686H12203, GON 10, HD1, HDAC1, histone deacetylase 1,

RPD3, RPD3L1

Observed MW: 60 kDa UniprotID: Q13547

Application

Reactivity: Human, Mouse, Rat

1

Wuhan Fine Biotech Co., Ltd.

B9 Bld, High-Tech Medical Devices Park, No. 818 GaoxinAve.East Lake High-Tech Development Zone.Wuhan, Hubei, China(430206)

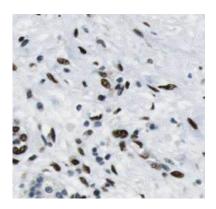
Tel:(0086)027-87384275 Fax: (0086)027-87800889 <u>www.fn-test.com</u>



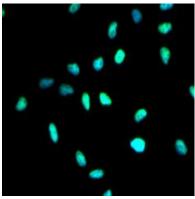
Tested Application: ELISA, WB, IHC, IF

Recommended dilution: WB: 1:500 - 1:2000; IHC: 1:100 - 1:200; IF: 1:50 - 1:100

Image:

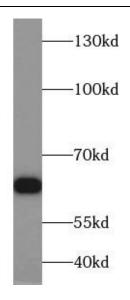


Immunohistochemistry of paraffin-embedded human prostate cancer using FNab03792(HDAC1 antibody) at dilution of 1:100



Immunofluorescence analysis of A549 cells using FNab03792 (HDAC1 antibody). Blue: DAPI for nuclear staining.





HepG2 cells were subjected to SDS PAGE followed by western blot with FNab03792(HDAC1 antibody) at dilution of 1:1000

B9 Bld, High-Tech Medical Devices Park, No. 818 GaoxinAve.East Lake High-Tech Development Zone.Wuhan, Hubei, China(430206)

Tel: (0086)027-87384275 Fax: (0086)027-87800889 www.fn-test.com