

CAPN6 antibody

Product Information

Catalog No.: FNab01216

Size: 100µg Form: liquid

Purification: Immunogen affinity purified

Purity: ≥95% as determined by SDS-PAGE

Host: Rabbit

Clonality: polyclonal

Clone ID: None IsoType: IgG

Storage: PBS with 0.02% sodium azide and 50% glycerol pH 7.3, -20°C for 12

months(Avoid repeated freeze / thaw cycles.)

Background

None

Immunogen information

Immunogen: calpain 6

Synonyms: Calpain-6|Calpain-like protease X-linked|Calpamodulin

(CalpM)|CAPN6|CALPM|CANPX

Observed MW: 66-75 kDa
Uniprot ID: Q9Y6Q1

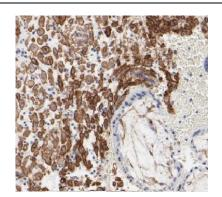
Application

Reactivity: Human, Mouse, Rat Tested Application: ELISA, IHC, WB, IP

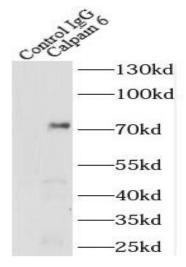
Recommended dilution: WB: 1:500-1:2000; IP: 1:500-1:1000; IHC: 1:50-1:200

Image:

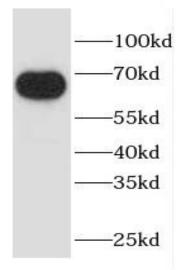




Immunohistochemistry of paraffin-embedded human placenta using FNab01216(CAPN6 antibody) at dilution of 1:50



IP Result of anti-Calpain 6 (IP:FNab01216, 4ug; Detection:FNab01216 1:300) with human placenta tissue lysate 1520ug.



human placenta tissue were subjected to SDS PAGE followed by western blot with FNab01216(CAPN6 antibody) at dilution of 1:300