

# **UBL7** antibody

#### **Product Information**

Catalog No.: FNab00925

Size: 100μg Form: liquid

Purification: Immunogen affinity purified

Purity: ≥95% as determined by SDS-PAGE

Host: Rabbit

Clonality: polyclonal

Clone ID: None IsoType: IgG

Storage: PBS with 0.02% sodium azide and 50% glycerol pH 7.3, -20°C for 12

months(Avoid repeated freeze / thaw cycles.)

# **Background**

None

## Immunogen information

Immunogen: ubiquitin-like 7(bone marrow stromal cell-derived)

Synonyms: Ubiquitin-like protein 7|Bone marrow stromal cell ubiquitin-like protein

(BMSC-UbP)|Ubiquitin-like protein SB132|UBL7|BMSCUBP

Observed MW: 41 kDa Uniprot ID: Q96S82

## **Application**

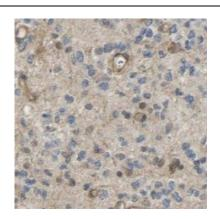
Reactivity: Human, Mouse, Rat

Tested Application: ELISA, WB, IHC, IP, IF

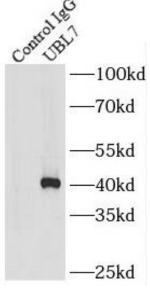
Recommended dilution: WB: 1:500-1:2000; IP: 1:500-1:1000; IHC: 1:20-1:200; IF: 1:10-1:100

Image:

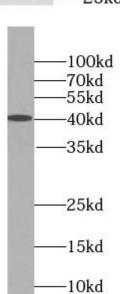




Immunohistochemistry of paraffin-embedded human gliomas using FNab00925(UBL7 antibody) at dilution of 1:50



IP Result of anti-BMSC UbP (IP:FNab00925, 4ug; Detection:FNab00925 1:1000) with HeLa cells lysate 2000ug.



HepG2 cells were subjected to SDS PAGE followed by western blot with FNab00925(UBL7 antibody) at dilution of 1:400